Created 25. 10. 2023







maXxim

12502

Whether large or small, **maXxim** 12502 fits everywhere! This model is tailor-made for all personal needs, because modern requirements can be planned. In addition to the huge range of types, you can choose from various seat comforts, heights, back heights, armparts, legs and even more options.



www.schillig.com



12502

ARMCHAIRS

M60 armchair	MH60 armchair tall back				ET corner element	ETH corner element tall back			
82/92/81/44 metal runner = MK2 (surcharge) SOFAS	82/92/86/44 metal runner = MK2 (surcharge)				107/107/81/44 metal runner = MK2 (surcharge)	107/107/86/44 metal runner = MK2 (surcharge)			
N60 sofa	NH60 sofa tall back	NTO sofa	NH70 sofa tall back	N80 large sofa	NH80 large sofa tall back	N90 large sofa	NH90 large sofa tall back	N100 large sofa	NH100 large sofa tall back
142/92/81/44 metal runner = MK2 (surcharge)	142/92/86/44 metal runner = MK2 (surcharge)	162/92/81/44 metal runner = MK2 (surcharge)	162/92/86/44 metal runner = MK2 (surcharge)	182/92/81/44 metal runner = MK2 (surcharge)	182/92/86/44 metal runner = MK2 (surcharge)	202/92/81/44 metal runner = MK2 (surcharge)	202/92/86/44 metal runner = MK2 (surcharge)	222/92/81/44 metal runner = MK2 (surcharge)	222/92/86/44 metal runner = MK2 (surcharge)
P60 large sofa 3 seats	PH60 large sofa 3 seats tall back	PTO large sofa 3 seats	PH70 large sofa 3 seats tall back						
202/92/81/44 metal runner = MK2 (surcharge)	202/92/86/44 metal runner = MK2 (surcharge)	232/92/81/44 metal runner = MK2 (surcharge)	232/92/86/44 metal runner = MK2 (surcharge)					7	6

CORNER ELEMENTS


www.schillig.com

All specified dimensions are approximate in width/depth/height/seat height. We would like to point out that deviations of +/- 2 cm may occur depending on the filling material used and its upholstering. Please contact us if you would like more detailed information. We reserve the right to make technical changes.

W.SCHILLIG

12502

ELEMENTS WITHOUT ARMPARTS





www.schillig.com

All specified dimensions are approximate in width/depth/height/seat height. We would like to point out that deviations of +/- 2 cm may occur depending on the filling material used and its upholstering. Please contact us if you would like more detailed information. We reserve the right to make technical changes.

N60R

131/92/81/44

(surcharge)

P60R

part 3 seats

191/92/81/44

(surcharge)

metal runner = MK1

12502

MH10R

tall back

111/92/86/44

(surcharge)

NH10R

part tall back

211/92/86/44

(surcharge)

element with armpart

metal runner = MK1

large sofa with arm-

metal runner = MK1

NH60R sofa with armpart back

sofa with armpart tall

131/92/86/44

metal runner = MK1 (surcharge)



large sofa with arm-

metal runner = MK1

PH60R large sofa with armpart 3 seats tall back

191/92/86/44 metal runner = MK1 (surcharge)

ELEMENTS WITH ARMPART RIGHT

81/92/86/44

(surcharge)

NH70R

back

metal runner = MK1

sofa with armpart tall

metal runner = MK1

large sofa with arm-

part 3 seats tall back

151/92/86/44

(surcharge)

M80R

91/92/81/44

(surcharge)

N80R

armpart

large sofa with

171/92/81/44

(surcharge)

metal runner = MK1

element with armpart

metal runner = MK1

MH80R

tall back

91/92/86/44

(surcharge)

NH80R

element with armpart

metal runner = MK1

large sofa with arm-

metal runner = MK1

part tall back

171/92/86/44

(surcharge)

M90R

element with armpart

metal runner = MK1

101/92/81/44

(surcharge)

N90R

armpart

large sofa with

191/92/81/44

(surcharge)

metal runner = MK1

MH90R

tall back

101/92/86/44

(surcharge)

NH90R

element with armpart

metal runner = MK1

large sofa with arm-

metal runner = MK1

part tall back

191/92/86/44

(surcharge)

M100R

element with armpart

metal runner = MK1

111/92/81/44

(surcharge)

N100R

armpart

large sofa with

211/92/81/44

(surcharge)

metal runner = MK1

M70R MH70R element with armpart element with armpart tall back

81/92/81/44

metal runner = MK1 (surcharge)

N70R sofa with armpart

151/92/81/44 metal runner = MK1

(surcharge)



P70R large sofa with armpart 3 seats

221/92/81/44 metal runner = MK1 (surcharge)

221/92/86/44

PH70R

metal runner = MK1 (surcharge)

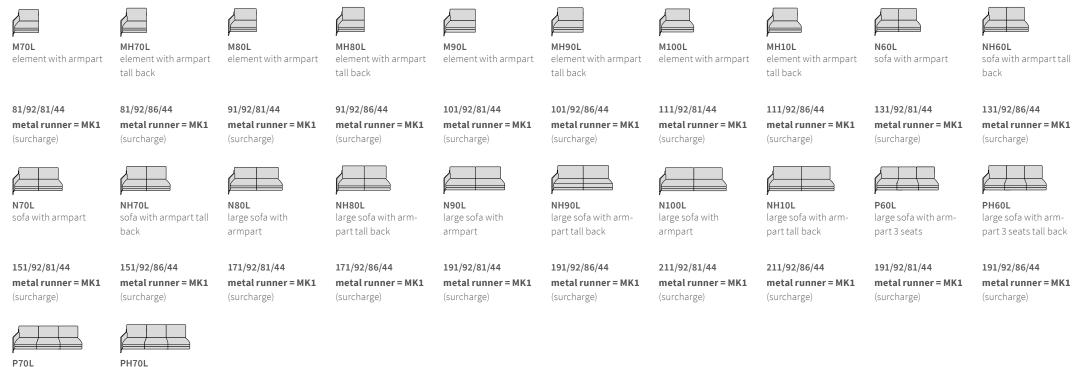
> u-

www.schillig.com

All specified dimensions are approximate in width/depth/height/seat height. We would like to point out that deviations of +/- 2 cm may occur depending on the filling material used and its upholstering. Please contact us if you would like more detailed information. We reserve the right to make technical changes.

12502

ELEMENTS WITH ARMPART LEFT



large sofa with armpart 3 seats

221/92/81/44 metal runner = MK1 (surcharge)



large sofa with arm-

part 3 seats tall back

(surcharge)



www.schillig.com

All specified dimensions are approximate in width/depth/height/seat height. We would like to point out that deviations of +/- 2 cm may occur depending on the filling material used and its upholstering. Please contact us if you would like more detailed information. We reserve the right to make technical changes.

12502

END ELEMENTS RIGHT

KH80R

back

KH80L

back

one arm chaise tall

metal runner = MK2

91/170/86/44

(surcharge)

one arm chaise tall



K100R

K100L



EG70R corner sofa with ottoman

EC70R

92/211/86/44 metal runner = MK2

corner sofa with ottoman tall back

91/170/81/44 metal runner = MK2

END ELEMENTS LEFT

(surcharge)

K80L

one arm chaise

91/170/81/44

(surcharge)

metal runner = MK2

one arm chaise

91/170/86/44 111/170/81/44 metal runner = MK2 (surcharge)

metal runner = MK2 (surcharge)

large one arm chaise

metal runner = MK2

111/170/81/44

(surcharge)

large one arm chaise

111/170/86/44 metal runner = MK2 (surcharge)

large one arm chaise

metal runner = MK2

large one arm chaise

KH10R

tall back

KH10L

tall back

111/170/86/44

(surcharge)

92/211/81/44 metal runner = MK2 (surcharge)

EG70L

ottoman

corner sofa with

92/211/81/44

(surcharge)

metal runner = MK2

(surcharge)



EC70L corner sofa with ottoman tall back

92/211/86/44 metal runner = MK2 (surcharge)

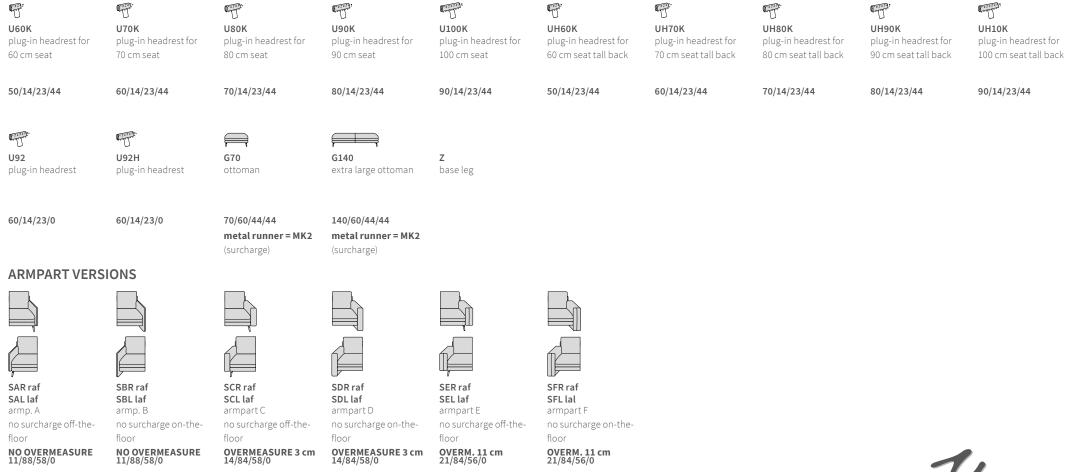
W.SCHILLIG

www.schillig.com

All specified dimensions are approximate in width/depth/height/seat height. We would like to point out that deviations of +/- 2 cm may occur depending on the filling material used and its upholstering. Please contact us if you would like more detailed information. We reserve the right to make technical changes.

12502

OTTOMANS & ACCESSORIES

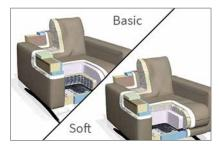




www.schillig.com


All specified dimensions are approximate in width/depth/height/seat height. We would like to point out that deviations of +/- 2 cm may occur depending on the filling material used and its upholstering. Please contact us if you would like more detailed information. We reserve the right to make technical changes.

12502



2 seat comforts/2 backrest Different armparts heights

Basic or Soft. You can also choose from two backrest heights. See type plan.



This model is available in different The model is available with stanarmpart versions. See order information.



Back heights - tall

dard as well as tall backs (items with the appendix "H" and "C").



Flexible plug-in headrests

The headrests with joint can be inserted into the opening between the back body and the back cushions individually.



Classy runner

A beautiful metal runner in black powder-coated (item no. MK...) is available for surcharge.

ORDER INFORMATION

Seat upholstery structure:

Comfort Basic stands for comfortable seating and Comfort Soft for modern, trendy seating comfort with a casual look. Please indicate when ordering.

2 backrest heights:

Thebackrest heights cannot be combined within a corner composition.

Back sides of sofas:

All pieces are genuinely upholstered at the back.

Positioning diagram:

Please send us a positioning diagram, depending on the different variations available. The connecting sides got marked in red for some elements in the type guide. **Connecting sides:**

For a surcharge, the connecting sides can be supplied in the original cover instead of stretch fabric.

Seam appearance:

Decorative, felled or double seams may appear different in fabric and leather versions. For manufacturing reasons, seams may be left out of the fabric version or replaced with simple seams.

Contrasting thread:

This model is available in leather and some fabric colours with contrasting colour thread at no extra charge. You will find the specified colours in our fabric/leather trolley. Please state the no., otherwise tone-in-tone will be delivered. All of the dimensions given are approximate dimensions in cm in width/depth/

height/seat height. We reserve the right to make changes. The measures refer to the leg height ca. 17 cm. Measures refer to SA armpart. The dimensions in terms of seat depth and total height can vary due to the zipped back cushions.

Seat depth: approx. 54 cm Armpart versions:

- off-the-floor, with leg
- SA pointed, narrow, approx. **11 cm** wide

SC - armp. cubic, with saddle base on top, approx. 14 cm wide (allowance per armp. + approx. 3 cm)

SE - armpart wide, with box pleat, approx. 21 **cm** wide (allowance per armp. + approx. **10 cm**) on-the-floor, with plastic glides SB - pointed, narrow, approx. **11 cm** wide

SD - armpart cubic, with saddle base on top, approx. **14 cm** wide (allowance per armp. + approx. 3 cm)

SF - armpart wide, with box pleat, approx. 21 cm wide (allowance per armp. + approx. 10 cm) Model-related feature:

The upholstery is deliberately processed casually to create a certain visual appearance. Waving is not a quality defect, but a modelrelated feature that ensures optimum seating comfort.

Note on upholstery construction:

Ticking cushions have been used in the seat and back. This can lead to the marking of individual chambers and is a typical feature of the product. Base leg Z:

If elements and sofas without or with 1 armpart are to be placed directly against elements or sofas without or with 1 armpart, a base leg Z is required and must be ordered.

Digital fabric/leather and colour samples: The visual appearance of the covers and colour samples may vary, samples in accordance colour and structure deviations possible. Note on seat height:


The final seat height on this model is only reached over time by sitting in, due to the upholstery construction.



www.schillig.com



LEGS



Runners:

We assemble visibly matching legs instead of the runner under the corner elements.

rent metal colours. Please indicate the colour when ordering.
Powder-coated:

The colours M21 silver, M56 bronze and M99



Plastic glide

F 00 Plastic glide

F 85

black are powder-coated.

The FL6/FP5 leg is available in the colours glossy chrome M20, bronze M56 and black M99. The FS1/FV8 legis available in the colours

glossy chrome M20, silver M21, bronze M56 and black M99. The metal runner FT9/F08 is only available in

the colour black M99.

Legs and floor protection:

With slim furniture legs with a small gliding surface, there is increased pressure on the floor. We recommend fitting glides or an underlay to protect against scratches and pressure marks on sensitive floors.


maXxim

12502

ORDER CHECKLIST

- Structure and cover
- Seating comfort basic or soft
- Armpart version
- Leg design/-height seat height
- Metal runner (surcharge)
- Metal colour for legs
- Ottomans & Accessories
- Contrasting thread
- Positioning diagram

AVAILABLE METAL COLOURS





12502

LIVING EXAMPLES



sofa combination N 100 - N 80

314x274



corner combination
K 80L laf - M 80R raf



182x170

Cover: Z74/21 silver, armpart design SC



Cover: V86/42 sheep, armpart design SC

corner combination MH 10L laf - ETH - MH 10R raf

218x218



Cover: W60/35 light moss, armpart design SE





www.schillig.com **f@in D**

10

12502



Cover: S37/35 khaki, armpart design SA



Cover: V85/36 camouflage, armpart design SD



Cover: Z84/21 fango, armpart design SD

corner combination

232x211

EC 70L laf - NH 70K - KH 80R raf





298x298

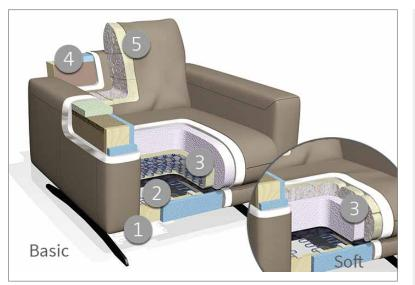


www.schillig.com



12502

UPHOLSTERED FURNITURE FRAME STRUCTURE



The design of the cross section shown here does not correspond to the model on this page of the catalogue.

1. Frame – Beech wood structure

2. Seat suspension with permanently elastic wave springs 3. Seat upholstery structure - in ergo-PUR foam integrated spring core with diolen cover (Comfort Basic) or ergoPUR foam with high-quality mixture of polyester fibres and foam rods, filled in chambers (Comfort Soft)

4. Back suspension - none

5. Back upholstery structure with high quality mix of polyester fibres and foam rods, filled in boxes

www.schillig.com



Upholstered furniture from passion.

For almost 75 years, this passion has led to the creation of high-quality and special pieces of furniture and designer furniture - sofas that combine elegant and contemporary design with first-class comfort. We stand for craftsmanship, trend-setting ideas, appealing design and know-how from Germany. The result is upholstered furniture with guaranteed first-class comfort and attention to detail. When selecting the materials used, we pay attention to sustainability and the conservation of resources.

- Traditional craftsmanship down to the last detail
- High-quality, environmentally friendly materials
- Careful & precise workmanship
- Cooperation with renowned furniture designers
- Production according to DIN & RAL quality guidelines of the Deutsche Gütegemeinschaft Möbel e.V.
- Regularly tested product quality "Made in Germany"
- Development at the Upper Franconian location in Ebersdorf near Coburg
- Carefully selected fabric and leather cover collections in many colours for a wide range of requirements.



W.SCHILLIG GmbH & Co. KG Am Weinberg 20 - 22 96237 Ebersdorf bei Coburg GERMANY Telephone: +49 9562 37-0 Telefax: +49 9562 37-500 E-Mail: info@schillig.de

